# RECESSED

### STANDARD CONSTRUCTION FEATURES:

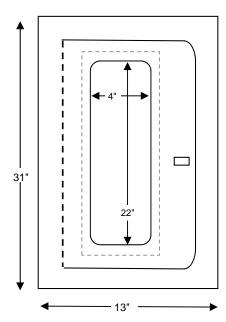
- 1/4" Turnback on Trim (3/4" on Stainless Steel)
- Full Glass Panel (5" x 23" Glass Size)
- Grey or White Baked Enamel Finish
- Accomodates 10 or 20lb Dry Chemical
- Stainless Steel Paddle Latch
- Full Length Piano Hinge (Invisible SOSS Hinges on Stainless Steel)

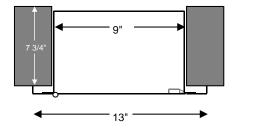
## **OPTIONS:**

- 304 or 316 Stainless Steel Tub & Front (#4 Satin Finish & Invisible SOSS Hinges\*)
- Break Glass Lock Opening & Assembly
- Full Metal Door
- Vinyl Die-Cut Lettering
- \* Stainless Steel cabinet are standard with SOSS Hinges & 3/4" Turnback on trim

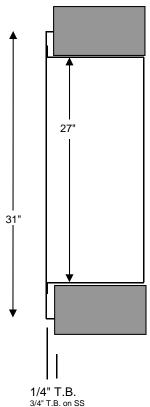


#### **FRONT**





## **SIDE**





**TOP**